Contents lists available at ScienceDirect



Renewable and Sustainable Energy Reviews

journal homepage: www.elsevier.com/locate/rser



A review of reactive power compensation techniques in microgrids



M.T.L. Gayatri*, Alivelu.M. Parimi, A.V. Pavan Kumar

Department of Electrical and Electronics Engineering, BITS-Pilani, Hyderabad campus, Hyderabad 500083, Telangana, India

ARTICLE INFO

Keywords: Reactive Power Compensation Distributed energy resources Microgrid Distributed generation FACTS devices Active power filter UPQC

ABSTRACT

Renewable energy based Distributed Generation (DG) has been the solution to researchers to combat the problem of increasing load. In DG based microgrids, the loads and generators are in the close vicinity to aid continuous power supply. However, the power electronic interfacing towards DG systems gives rise to some of the serious power quality problems, such as, the reactive power compensation and the generation of harmonics that pollutes the power distribution system. Reactive power compensation is becoming a challenging task to sustain an acceptable degree of power quality in microgrids due to tightly coupled generation and distribution. Therefore, current research is to cope up with the expanding microgrid system and mitigation of these concerned issues. Recent trends are geared towards the realization of multitasking devices to tackle several power quality problems simultaneously. Hence, the objective of this paper is to present an overview of a microgrid and its modeling utilizing the actual environmental data. Subsequently, the challenges and power quality issues faced in the microgrid are observed and succeeded by a review of compensation methods against these concerns using various control techniques, algorithms, and devices.

1. Introduction

Electrical practices for the entire power system industry are tremendously changing and these progressions will mark an evolution of new concepts and strategies in the future, particularly concerning the planning and operation of the power systems. The detrimental effects such as aging, hazardous atmospheric changes associated with conventional energy sources make renewable energy based distributed generation to take a lead in future power generation. Distributed generators like solar, the wind, biomass, fuel cells and microturbines will give significant momentum for power generation in the coming future. A microgrid (MG) is a small scale power network designed for a low voltage distribution system to provide a power supply for a small community/island [1,2]. The microgrid operates in two operating modes; grid connected (connected to the conventional grid to allow power exchange) and individual/islanded mode (independent of the conventional grid). The major elements of MG have DG units like PV and wind generators, storage devices, different loads, and power controllers. The interconnection of these DGs to the conventional grid is normally achieved by employing power converters. The use of power converters offers vast benefits like optimal operation and flexible control [3]. However, this power electronic interfacing creates a plethora of power quality problems [4-7]. Power quality problems in a microgrid are of a large variety such as voltage harmonics, voltage sags, voltage swells, voltage unbalance, current harmonics, reactive

power compensation (RPC), current unbalance and circulation of neutral currents, impulse transients, and interruptions [8]. Among these, reactive power compensation is considered as a major concern in this paper.

The power system operates on AC system and most of the loads used in our daily life demand reactive power. Thus reactive power or VAR compensation is characterized as the administration of reactive energy to enhance the performance of the AC system. The issue of reactive power compensation is seen from two ways: load and voltage support. The aim is to achieve an improved power factor and real power balance from the load point of view, while the voltage support is primarily necessary to reduce voltage fluctuations at a given terminal of a transmission or distribution line. In both the cases, the reactive power that flows through the microgrid has to be effectively controlled and compensated.

In islanded operating condition, the microgrid has to maintain the reactive power balance independently due to the absence of an infinite bus. The firmly coupled generation and utilization along with the presence of non-dispatchable intermittent renewable power sources require reactive power support. Similarly, in a grid interconnected mode, the reactive power compensation is also found to be challenging due to linear and non-linear loads. This paper envisages reactive power issues of a microgrid in different conditions. In this regard, a microgrid is modeled and developed consisting of renewable energy sources such as PV and wind energy conversion system (WECS), and connected to a

* Corresponding author. E-mail addresses: gayathri2682@yahoo.co.in (M.T.L. Gayatri), alivelu@hyderabad.bits-pilani.ac.in (A.M. Parimi), pawanrao82@gmail.com (A.V. Pavan Kumar).

http://dx.doi.org/10.1016/j.rser.2017.08.006

1364-0321/ © 2017 Elsevier Ltd. All rights reserved.

Received 19 February 2016; Received in revised form 4 June 2017; Accepted 2 August 2017

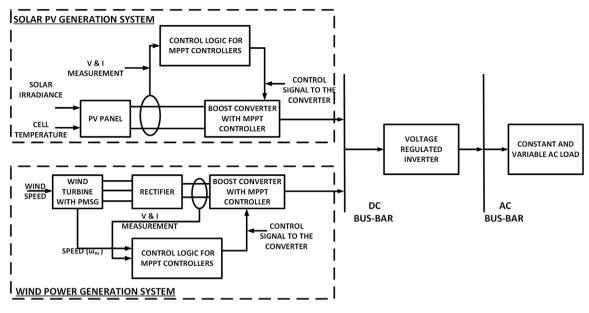


Fig. 1. Block diagram of microgrid.

load. Maximum power point tracking (MPPT) controllers are employed for both PV and WECS. The power quality problems of the microgrid, when subjected to supply and load variations, is observed and presented in the next section. Further, a review of compensation methods against these issues using various control techniques, algorithms and devices are discussed.

2. Microgrid and its power quality issues

A system containing a microgrid with two DG sources connected to a common AC bus is shown in the Fig. 1. The two DG sources include a wind generation source and a PV generation source respectively. In this DG network, linear and nonlinear loads are connected to the AC bus [9]. The modeling of the each DG source is described below:

2.1. Modeling of PV modules in microgrid

A PV cell based on the two-diode model is considered in the construction of MG. The two-diode solar PV model yields more accurate results as compared to other existing models, especially at lower illumination levels [9]. Hence the two diode model is considered as an appropriate model for PV cell where its voltage and current are related by:

$$I = I_{ph} - I_{S1} \left[e \left[\frac{V + R_s * I}{N_1 * V_t} \right] - 1 \right] - I_{S2} \left[e \left[\frac{V + R_s * I}{N_2 * V_t} \right] - 1 \right] - \frac{V + R_s * I}{R_p}$$
(1)

where, I_{s1} , I_{s2} are the reverse saturation currents of the two diodes, V_t is the module thermal voltage, photo-generated current is I_{ph} , N_1 , N_2 are the quality factors of the two diodes D_1 , D_2 used in the two-diode model. R_s , R_p are the series and shunt resistances. Based on Eq. (1), a two-diode model is developed with equation based implementation in MATLAB. The simulations are carried out and the results are validated using the extracted circuit parameters from the data sheet [9]. The behavior of I-V and P-V curves of the two-diode model of a PV cell, when simulated in MATLAB, are shown in Fig. 2 (a). The electrical parameters obtained at standard test condition (STC) from simulation of the two diode model of PV panel are compared with the electrical parameters of the manufacturer datasheet given in Table 1. It can be seen from this table that the simulated parameters and the actual parameters of the solar cell (as given by the manufacturer) fairly coincide with each other. The model consists of 14 panels connected in series with each other. The MPPT voltage and currents are 30.5 V & 8.05 A respectively and generate the output power of 245 W. As the output voltage is quite low it is required to step up PV system output voltage to the desired value of 415 V using a boost converter. An MPPT algorithm is used to track the MPP to control the boost converter with a duty cycle to achieve continuous desired output voltage. Perturb & Observe (P & O) algorithm is used to control the duty cycle of the boost converter so that MPPT is achieved. The resultant power rating of the modeled PV generator is 3 kW with 14 panels, each having a power rating of 245 W maximum as described in Table 1. Similarly, a 3 kW, 415 V wind-based generator is developed and connected to the MG.

2.2. Modeling of wind generator in microgrid

A wind generator with Permanent Magnet Synchronous Generator (PMSG) is considered as the second DER in the construction of MG. The wind turbine output power [10] is given by (2)

$$P_0 = \frac{1}{2} \rho A V_{wind}^3 C_p(\lambda, \theta)$$
⁽²⁾

where P_o represents the turbine output mechanical power, C_p is turbine power coefficient λ represents the rotor blade's tip speed ratio, θ represents the pitch angle of the blade, ρ represents the density of air, A represents the area swept by the blades of the turbine, V_{wind} represents the wind speed. The considered wind turbine parameters are R=1.25 m, length of blade L = 2.5 m, $A = 19.63 m^2$, $\rho = 1.225 \text{ kg/m}^2$. The wind energy conversion system (WECS) is modeled and developed by using these parameters. To keep the output voltage constant at a desired value of 415 V, an MPPT controlled boost converter is employed. The duty cycle of the boost converter is controlled by Hill Climb Search (HCS) MPPT algorithm for the WECS.

An MG containing PV-wind MG generating system is implemented in a Simulink / MATLAB environment by appropriately modeling the DG sources, MPPT controllers, Boost converters and the DC bus. The developed system along with its controllers has been investigated for the real-time data. The actual environmental data like solar irradiation and wind profile have been collected with the help of a weather monitoring system of Birla Institute of Technology and Science, Hyderabad Campus, India. The record of solar insolation and wind speed in a day is observed as shown in Fig. 2 (b) & (c). The variations in the output voltage, active and reactive power flow in each DG is

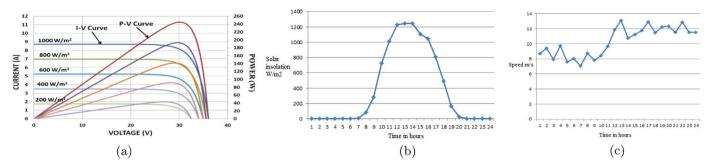


Fig. 2. Performance of PV-Wind Microgrid. (a) I-V and P-V characteristics of a PV panel. (b) Variation of solar insolation in a day. (c) Variation of wind speed in a day.

 Table 1

 Comparison of two diode model of PV panel at standard test condition with manufacturers data sheet.

Electrical Parameters	Manufacturer Data-sheet	PV panel with two diode model at STC
V open cir (V)	37.5	37.5
I short cir (A)	8.73	8.729
P(max) (W)	245	245.06
V(MPP)(V)	30.5	30.75
I(MPP)(A)	8.04	7.97

observed with respect to changes in environmental conditions as

described in Fig. 2 (b). The output voltage and P responses in case of PV generating system due to the variation in solar irradiation within a

range of 600–1000 W/m^2 for a duration of 1 s are shown in the Fig. 3

(a). Similarly, the output voltage, P, and Q responses in case of WECS

due to the change in wind speed within a range of 8-12 m/s for the

duration of 1 s is shown in the Fig. 3 (b).

Due to the frequent variations of the nature of the loads (harmonic and reactive) connected, power quality issues are also observed. It is thus concluded that the requirement of reactive power compensation in the MG is necessary to compensate the supply and load side disturbances. A suitable technique with the appropriate device is necessary for RPC in the microgrid. In this regard, a review has been made and presented on the required compensation against the aforementioned issues using various control techniques, algorithms, and devices in the next section.

3. Review of reactive power compensation in microgrids

3.1. Control techniques

Many innovative control techniques have been used for enhancing the power quality by providing compensation for the microgrid. The converters used in the microgrid are controlled to deliver desired real and reactive power. Reactive power/voltage and active power/frequency droop concept were mainly used for the power control in the microgrid. The droop control (P/f-Q/V) strategy was downscaled from

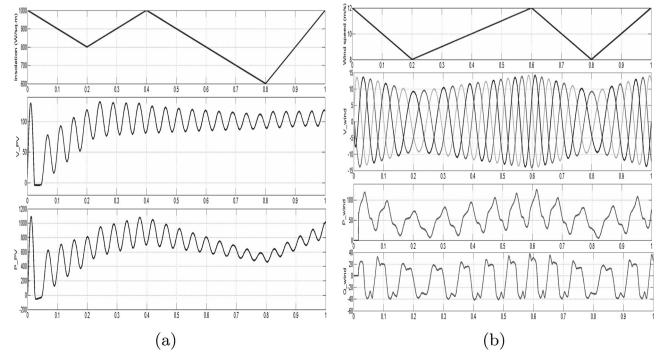


Fig. 3. Voltage, P & Q variation in PV-Wind Microgrid. (a) Voltage & P variation due to change in solar insolation. (b) Voltage, P & Q variation due to change in wind speed.

a conventional grid to low voltage grids in [11]. An improved (P/f-Q/V) control was used to compensate for the imbalance load condition in [12]. A new Adaptive Notch Filtering (ANF) approach was applied without PLL to provide voltage regulation and reactive power control [13].

Co-ordinated P-Q control from DG units to the utility grid by changing voltage amplitude and phase of PWM converter was presented in [14]. Furthermore, the current balance control, in addition to P-Q control, was discussed in [15]. In [16], the effect of load & nature of DG source along with V/f-P/Q control was considered.

It has been established that in grid-connected mode, the microgrid can be used for reactive power control, thus transforming its operation into static VAR compensation besides acting as an energy source [17]. Even in autonomous mode, real and reactive power balance can be achieved using node voltage regulation [18].

Power converter building block for sliding mode control of active and reactive power [19], a neural controller in parallel with the PI controller for improved droop control [20] were designed to provide RPC. Reactive power regulation by cooperative control of electronic power processors was suggested in [21].

P/f-Q/V droop control was modified to comply with inertial and non-inertial nature of DG sources [22]. The droop controller design based on three features, current (power) decoupling, the first-order inertia, and droop control was presented in [23].

Instantaneous P-Q theory for reactive power compensation was introduced in [24]. Reactive power allocation (RPA) strategy based on phasor analysis for P-Q management was given in [25]. Reactive power based control against wind flow swings in WECS based microgrids was presented in [26]. Direct P-Q control for micro-hydro ECS [27], direct/ inverse droop control of active and reactive power control in both interconnected and islanded microgrids [28] were the other suggested control methods.

Harmonic compensation in addition to reactive power compensation using droop control was presented in [29]. P-Q control using Finite Hybrid Automata (FHA) including droop control for switchmode microgrids was discussed in [30].

Lyapunov current control of P-Q was used to give superior performance over conventional PI or resonant control for microgrids [31]. Dubbed Generator Emulation Controls (GEC) were incorporated to allow DG inverters to provide voltage regulation support, reactive power compensation, and fault ride-through effectively in microgrids [32].

Instantaneous reference current generation avoiding the usage of PLL and PARK's transformation blocks [33] was provided to enhance P-Q control. However, PARK's transformation with decoupled active and reactive currents was applied to obtain independent P-Q control in [34].

Voltage regulation with sliding mode control to provide reactive power compensation was discussed in [35]. The dynamic reactive power compensation of a microgrid with different photovoltaic permeability was proposed in [36].

Droop control of Island microgrids in [37], bidirectional current control of DC microgrid connected to AC microgrid in [38] were presented.

Back to-back voltage source converter (BTB-VSC) was used to regulate bi-directional power flow through a DC link [39]. Flexible ABC theory - Lagrange optimization was applied for reactive power compensation of a distribution microgrid [40]. Q \dot{V} droop control method with \dot{V} restoration mechanism was proposed to improve reactive power sharing [41]. Reactive power sharing errors using the conventional droop control was reduced by injecting a small real power disturbance in [42].

A new consensus based P-f and Q- \dot{V} droop control was suggested in [43]. A model predictive control based dynamic voltage and VAR control were presented in [44]. Besides, inspired by the conventional P-f droop control, a $\int Q$ dt - V droop control was proposed in [45] by

reducing the voltage proportional to the integration of the reactive power. This control mainly reduces the errors in reactive power sharing. Microgrid acting as APF to provide harmonic reactive power compensation using model predictive control was given in [46]. A review of optimal active and reactive power flow in microgrids was presented in [47]. Power flow analysis and different control modes of DGs, such as droop, PV, and PQ, in an islanded MG, were described in detail in [48]. Reactive power compensation issues in interlinking converters of microgrid were caused by a phenomenon known as a limit cycle. The appearance of the limit cycle was eliminated by using non-linear hysteresis control given in [49]. A tariff based fuzzy logic controller was designed for microgrids with reactive power and harmonic compensation as main functions in [50].

The above control techniques starting from droop control, inverse droop control, control with and without PI controller, with and without PLL, various novel proposed control schemes were applied in a microgrid to provide reactive power compensation.

3.2. Algorithms

The following algorithms were implemented by various researchers in providing reactive power compensation in microgrids. The algorithms were micro genetic algorithm [5], flux charge current-limiting algorithm [6], applied micro genetic algorithm with minimal real power loss [51], strategic frame based energy management [52].

Sensorless algorithm for the decoupled control of torque and reactive power in WECS based microgrid [53], and conservative power theory for voltage unbalance and reactive power compensation [54] were discussed. Furthermore, the smart control algorithm for P-Q management [55], the power control loop and voltage-current close loop control algorithm for combined PQ and droop control [56] were proposed. The ranking algorithm to withstand maximum P-Q load abilities [57], the phasor pulse width modulation algorithm [58], the multi-objective optimal power flow algorithm for multi microgrids [59], and the randomized gossip-like algorithm [60] were suggested to enhance the power quality in microgrids. A distributed control algorithm was proposed to solve reactive power compensation problem in microgrids in [61]. Thus, various proposed algorithms for providing reactive power compensation in PV and wind-based microgrids are listed above.

3.3. Devices

The power quality problems in microgrids are to be mitigated by providing harmonic, reactive power and unbalanced compensation. Otherwise, power quality of microgrids is adversely affected. In addition, they cause disturbance to other consumers and interference in nearby communication networks. Existing survey suggests the application of different compensation devices as a solution to reactive power compensation. Usage of capacitor banks, application of TSC and TCR devices of classic technology mitigates some of the aforementioned power quality problems. Conventional passive LC filters were used to mitigate harmonics and reduce the number of capacitor banks while improving power factor. However, the main drawbacks like bulkiness, resonance, fixed compensation are the deterrents of the classical methods. Power electronics based Flexible AC transmission systems, also known as FACTS devices, have been developed and seemingly provide a powerful solution to compensation. Initially, FACTS based reactive power compensation in WECS was discussed in [62]. The power electronic interfacing to ensure power quality in microgrids was introduced in [4,64]. The conventional grid reactive power compensation FACTS devices were suggested to be implemented in microgrids in [5]. A three-phase four-wire grid-interfacing power quality compensator was proposed in [6].

Few devices proposed for compensation were, D-UPFC for voltage sag/swell control [65], shunt active power filter [66] for VAR compen-

Table 2

Various reactive power compensation methods.

Method	Compensation technique
Control techniques	[31-36,38-41,43-45,49,50]
Algorithms	[5,6,51-61],
Devices	[62,63,4,64,6,65-106]

sation, static synchronous compensator (STATCOM), battery energy storage system (BESS) [67], and voltage and frequency controller (VFC) with a DC chopper to control the reactive and active power [68].

Combination of DSTATCOM and DG in grid connected mode [22], Dynamic voltage regulator [69], UPFC [70] were proposed to provide power quality compensation.

Reactive power management in a hybrid electrical station (photovoltaic and hydro turbine) and diesel generators constituting a microgrid can be achieved when DFIG was connected to the microgrid [107]. Similarly, a combination of synchronous generator and induction generator was suggested in parallel operated micro hydro plants [108] for providing compensation. DFIG-WECS with PQ based PWM converters was suggested in [71].

Distributed switching power processors and static reactive compensators [72], Dynamic power limiter with matrix converter at PCC [73], DSTATCOM for VAR regulation [74] were the other suggested power electronic interfacing devices in microgrids.

A microgrid voltage stabilizer (MGVS) [75], microgrid with wireless technology (ZigBee, 2.4 GHz) [76] were designed and recommended for active-reactive power control and coordination. Multi-function devices like constant frequency UPQC with matrix converter [77], universal power line manager consisting UPQC, UPFC and matrix converter [78] were suggested for mitigation of different power quality problems. VAR compensator was applied in parallel operated the wind or hydro microgrid along with self-excited induction generator [109]. UPFC for combined conventional and DG grid compensation [82], UPQC for power quality improvement [93-95], Kalman filter in WECS [79] for VAR control, Battery storage along with micro-wind energy generation system (μ WEGS) [80] for voltage support were presented for various compensation methods in microgrids. The combination of SVC and APF in [81], UPFC in microgrids incorporated with Hamilton Jacobi Bellman Formulation [83] has given reactive power support in microgrids. A comparison has been made on reactive power - voltage regulation between SVC and static capacitors in [84]. Smart microgrid with power line communication modem (PLC modem) for reactive power compensation coordination was discussed in [85].

Nine IGBT's based UPFC topology [86], STATCOM as a custom power device (CPD) [87–89], SVC in LV grids with TCR and TSC [90] were suggested for reactive power compensation and voltage fluctuation mitigation in microgrids.

Distribution level power electronic devices like STATCOM, SSSC, UPFC, multi-terminal and back-to-back converters for DG connected network compensation were additionally discussed in [91].

UPQC for interconnecting PV modules to grid with power angle control, thereby enhancing power quality was discussed in [92]. Similarly, enhanced UPQC with different modeling aspects and energy systems [96], and a multi-converter UPQC (MC-UPQC) using fuzzy logic controller [97] provide RPC. Implementation of three phase four wire distribution UPQC [98], comparison between STATCOM and UPQC for asymmetrical faults of WECS [99], UPQC for intelligent islanding and seamless reconnection of microgrids [100], advanced UPQC for grid integration and VAR control [101], H \propto controller for series unit voltage and shunt unit current track compensation in microgrids [102], improved iUPQC controller as STATCOM for grid voltage regulation and reactive power support [103] provide a review of UPQC in providing power quality in microgrids.

Power quality problems in conventional grid-connected with renewable energy sources can be solved with the application of FACTS devices [63]. UPQC can be used in microgrids for voltage sag/swell mitigation [104], supply/load disturbance compensation [105]. In grid-connected mode, RPC is provided by UPQC while its DC link energy is restored by PV array as proposed in [106].

Table 2 gives the summary of the various methods in terms of control techniques, algorithms, devices for providing RPC. Recent trends are geared towards the realization of multitasking devices which can tackle several power quality problems simultaneously. Furthermore, the performance of the system can be very effective if the source supplies only the active power whereas reactive power should be locally supported. From the above discussion, it is clear that the switched reactive power compensators, traditional rotating synchronous condensers, static VAR compensators employing thyristor switched capacitors and thyristor controlled reactors were used to provide power quality compensation. However, they may not be suitable to be operated in the microgrid due to the drawbacks like bulkiness, resonance, fixed compensation. Active filters can operate in this direction, by functioning at the point of installation without considering the power quality status of the entire system. Active power filters, on the other hand, are flexible and smaller in size. In addition, they optimize the performance of the system by providing multitasking (Voltage regulation, Reactive power compensation, Harmonic compensation etc.). Hence, the active power conditioning device UPQC, which is a combination of series and shunt active power filters is recommended as a single solution for mitigating these multiple power quality problems of voltages and currents in microgrids.

4. Conclusion

Power distribution system is turning out to be very defenceless against various power quality issues as the microscope renewable energy penetration is emerging vitally towards consumer end. This reconciliation of DERs in power system has further forced new difficulties like power quality compensation to the industry. To keep up the controlled power quality regulations, providing compensation at all the power levels is turning into a typical practice. In this regard, a distributed generation based microgrid consisting of a WECS, solar PV, and stand-alone AC loads has been considered in this paper to analyze its performance under various operating conditions. It is found that when the wind velocities are changing or partial shadowing occurs, it would cause huge disturbances in the source, apart from load variations imparting their own perturbances in the form of power quality disturbances. Due to this unpredictable nature, it is almost impossible to maintain an accurate AC power balance between the source and load. Subsequently, maintaining nominal voltage is essential in microgrid which requires reactive power balance. Various control techniques, algorithms, and devices are categorized and presented in this paper. Hence, a detailed study has been made to find an appropriate solution to mitigate the power quality issues by providing required reactive power compensation.

References

- Ackermann T, Andersson G, Söder L. Distributed generation: a definition. Electr Power Syst Res 2001;57:195–204. http://dx.doi.org/10.1016/S0378-7796(01) 00101-8.
- [2] Majumder R. Modeling, stability analysis and control of microgrid. Majumder R. Modeling, stability analysis and control of microgrid. Ph.D. Thesis, Queensland University of Technology (2010)., Queensland University of Technology (2010).
- [3] Hingorani NG. Introducing custom power. IEEE Spectr 1995;32(6):41–8. http:// dx.doi.org/10.1109/6.387140.
- [4] Katiraei F, Iravani MR, Lehn PW. Micro-grid autonomous operation during and subsequent to islanding process. IEEE Trans Power Deliv 2005;20(1):248–57.
- [5] Bakare G, Venayagamoorthy G, Aliyu U. Reactive power and voltage control of the nigerian grid system using micro-genetic algorithm. In: Proceedings of power engineering society general meeting, 2005. IEEE; 2005, p. 1916–22.
- [6] Li Y, Vilathgamuwa DM, Loh PC. Microgrid power quality enhancement using a

three-phase four-wire grid-interfacing compensator. IEEE Trans Ind Appl 2005;41(6):1707–19.

- [7] Ren B, Tong X, Tian S, Sun X. Research on the control strategy of inverters in the micro-grid. In: Proceedings of power and energy engineering conference (APPEEC), 2010 Asia-Pacific, IEEE; 2010, p. 1–4.
- [8] Hingorani NG. High power electronics and flexible ac transmission system. IEEE Power Eng Rev 1988;8(7):3-4. http://dx.doi.org/10.1109/MPER.1988.590799.
- [9] Kumar AVP, Parimi AM, Rao KU. Performance analysis of a two-diode model of pv cell for pv based generation in matlab. in: Proceedings of international conference on advanced communication control and computing technologies (ICACCCT); 2014, p. 68–72. http://dx.doi.org/10.1109/ICACCCT.2014.7019191.
- [10] Kumar AVP, Parimi AM, Rao KU. Implementation of mppt control using fuzzy logic in solar-wind hybrid power system. In: Proceedings of IEEE international conference on signal processing, informatics, communication and energy systems (SPICES); 2015, p. 1–5. http://dx.doi.org/10.1109/SPICES.2015.7091364.
- [11] Engler A, Soultanis N. Droop control in lv-grids. In: Proceedings of international conference on future power systems, IEEE; 2005, p. 6.
- [12] Cheng P-T, Chen C-A, Lee T-L, Kuo S-Y. A cooperative imbalance compensation method for distributed-generation interface converters. IEEE Trans Ind Appl 2009;45(2):805-15.
- [13] Yazdani D, Bakhshai A, Joos G, Mojiri M. A nonlinear adaptive synchronization techniquefor grid-connected distributed energy sources. IEEE Trans Power Electron 2008;23(4):2181-6.
- [14] Wei H, Jianhua Z, Qinghua X, Ziping W. The impact on power quality by pwm converter in micro-grid. In: Proceedings of IEEE international conference on sustainable energy technologies; 2008. ICSET 2008. p. 239–43.
- [15] Weerakoon T, Kurera S, Arulampalam A. Voltage source converters to improve the operation of the micro-grid. In: Proceedings of IEEE Region 10 and IEEE international conference on industrial and information systems. ICIIS 2008. IEEE; 2008, p. 1–6.
- [16] Ruh M, Andersson G, Borer A, Zeineldin H, Kirtley J. Micro-grid operation of inverter based distributed generation with voltage and frequency dependent loads. in: IEEE international conference on power & energy society general meeting, 2009. PES'09. IEEE; 2009, p. 1–6.
- [17] Xue Y, Deng J, Ma S. Power flow control of a distributed generation unit in microgrid. in: IEEE 6th international conference on power electronics and motion control. IPEMC'09. IEEE; 2009, p. 2122–5.
- [18] Liu W, Liu M. The distributed control of autonomous microgrid based on voltage. In: Proceedings of the 3rd international conference on power electronics systems and applications, PESA 2009; IEEE, pp. 1–6.
- [19] Yu X, Khambadkone AM. Combined active and reactive power control of power converter building block to facilitate the connection of micro-grid to electric power system. In: Proceedings of the energy conversion congress and exposition. ECCE 2009. IEEE; 2009, p. 1444–50.
- [20] Kaneko T, Shimizu S, Ohmori H. Power consumption/supply control using neural network for micro grids. In: ICCAS-SICE, 2009, IEEE; 2009, p. 1916–21.
- [21] Tedeschi E, Tenti P, Mattavelli P, Trombetti D. Cooperative control of electronic power processors in micro-grids. In: Proceedings of power electronics conference. COBEP'09. Brazilian, IEEE; 2009, p. 1–8.
- [22] Majumder R, Shahnia F, Ghosh A, Ledwich G, Wishart M, Zare F. Operation and control of a microgrid containing inertial and non-inertial micro sources. In: Proceedings of IEEE Region 10 Conference TENCON 2009–2009, IEEE; 2009, p. 1–6.
- [23] Wu C, Liao H, Yang Z, Wang Y, Xu H. Voltage and frequency control of inverters connected in parallel forming a micro-grid. In: Proceedings of international conference on power system technology (POWERCON), IEEE; 2010, p. 1–6.
- [24] Watanabe EH, Aredes M, Afonso J, Pinto J, Monteiro L, Akagi H. Instantaneous pq power theory for control of compensators in micro-grids. In: Proceedings of international school on nonsinusoidal currents and compensation (ISNCC), IEEE; 2010, p. 17–26.
- [25] Wu Z, Liu L, Li H. Extensive real/reactive power flow control for a single-stage grid-connected inverter integrating with micro storage. In: Proceedings of Power Electronics Conference (IPEC), 2010 International, IEEE, 2010, p. 2703–7.
- [26] Davodi M, Norouzizadeh R, Davodi M, Reihani E. Simulation and analysis of a micro grid with distributed generation units under unbalanced conditions. in: Proceedings of power and energy engineering conference (APPEEC), 2010 Asia-Pacific, IEEE, 2010, p. 1–4.
- [27] Breban S, Radulescu MM, Robyns B. Direct active and reactive power control of variable-speed doubly-fed induction generator on micro-hydro energy conversion system. In: Proceedings of XIX international conference on electrical machines (ICEM), IEEE; 2010, p. 1–6.
- [28] Nagliero A, Mastromauro R, Monopoli V, Liserre M, Dell'Aquila A. Analysis of a universal inverter working in grid-connected, stand-alone and micro-grid. in: Proceedings of IEEE international symposium on industrial electronics (ISIE), IEEE; 2010, p. 650–7.
- [29] Mohanty SR, Sen S, Kishor N, Ray PK, Singh VP. Harmonic compensation in distributed generation based micro-grid using droop control technique. in: Proceedings of power engineering and optimization conference (PEOCO), 5th international, IEEE; 2011, p. 233–7.
- [30] Xue-song Z, Li-qiang C, You-jie M. Research on control of micro grid. In: proceedings of the third international conference on measuring technology and mechatronics automation (ICMTMA), 2011, vol. 2, IEEE; 2011, p. 1129–32.
- [31] Dasgupta S, Mohan S, Sahoo SK, Panda SK. A lyapunov function based current controller to control active and reactive power flow in a three phase grid connected pv inverter under generalized grid voltage conditions. In: IEEE Proceedings of the

8th international conference on power electronics and ECCE Asia (ICPE & ECCE); 2011, p. 1110–7.

- [32] Alatrash H, Mensah A, Mark E, Haddad G, Enslin J. Generator emulation controls for photovoltaic inverters. IEEE Trans Smart Grid 2012;3(2):996–1011.
- [33] Dasgupta S, Mohan S, Sahoo S, Panda S. Derivation of instantaneous current references for three phase pv inverter connected to grid with active and reactive power flow control. In: Proceedings of the 8th international conference on power electronics and ECCE Asia (ICPE & ECCE), 2011 IEEE; 2011, p. 1228–35.
- [34] Li B, Tian X, Zeng H. A grid-connection control scheme of pv system with fluctuant reactive load. In: Proceedings of the 4th international conference on electric utility deregulation and restructuring and power technologies (DRPT), IEEE; 2011, p. 786–90.
- [35] Aghatehrani R, Kavasseri R. Sliding mode control approach for voltage regulation in microgrids with dfig based wind generations. In: Proceedings of power and energy society general meeting, IEEE, 2011, p. 1–8.
- [36] Deng W, Deng C. Study on dynamic reactive compensation capacity of a microgrid with high permeability photovoltaic power. in: Proceedings of international conference on electrical and control engineering (ICECE), IEEE; 2011, p. 5015–8.
- [37] Ashourian M, Zin AM, Mokhtar A, Mirazimi S, Muda Z. Controlling and modeling power-electronic interface ders in islanding mode operation micro grid. in: Proceedings of IEEE symposium on industrial electronics and applications (ISIEA), IEEE; 2011, p. 161-6.
- [38] Vekhande V, Fernandes B. Bidirectional current-fed converter for integration of dc micro-grid with ac grid. In: Proceedings of India Conference (INDICON), 2011 Annual IEEE, IEEE; 2011, p. 1–5.
- [39] Verma V, Pant P, Singh B. Indirect current control of btb-vsc with cage-rotor induction generator operating in grid connected and isolated mode. in: Innovative Smart Grid Technologies-India (ISGT India), 2011 IEEE PES, IEEE; 2011, p. 294–300.
- [40] Acevedo SS, Molinas M. Evaluation of non-active current compensation in smart grids. In: Proceedings of the 3rd IEEE PES international conference and exhibition on innovative smart grid technologies (ISGT Europe), IEEE; 2012, p. 1–8.
- [41] Lee C-T, Chu C-C, Cheng P-T. A new droop control method for the autonomous operation of distributed energy resource interface converters. IEEE Trans Power Electron 2013;28(4):1980–93.
- [42] Ansari AH, Rao SMN, Rao SRS. Improvement of reactive power sharing and control in networked microgrid.
- [43] Lu L-Y. Consensus-based pf and qv droop control for multiple parallel-connected inverters in lossy networks. In: Proceedings of IEEE international symposium on industrial electronics (ISIE), IEEE; 2013, p. 1–6.
- [44] Govindaraj T, Hemalatha D. Dynamic reactive power control of islanded microgrid using ipfc. international Journal of Innovative Research In Electrical, Electronics, Instrumentation And Control Engineering 2 (1).
- [45] Sun X, Hao Y, Wu Q, Guo X, Wang B. A multifunctional and wireless droop control for distributed energy storage units in islanded ac microgrid applications. IEEE Trans Power Electron 2017;32(1):736-51.
- [46] Perez MA, Flores-Bahamonde F. Fs-model predictive control of microgrid interface converters for reactive power and harmonic compensation. In: IEEE Proceedings of the 25th international symposium on industrial electronics (ISIE), 2016, IEEE; 2016, p. 1206–11.
- [47] Abdi H, Beigvand SD, La Scala M. A review of optimal power flow studies applied to smart grids and microgrids. Renewable and Sustainable Energy Reviews.
- [48] Moradi MH, Foroutan VB, Abedini M. Power flow analysis in islanded micro-grids via modeling different operational modes of dgs a review and a new approach. Renew Sustain Energy Rev 2017;69:248–62.
- [49] Baharizadeh M, Karshenas H, Ghaisari J. Limit cycle occurrence during reactive power generation by interlinking converter in hybrid microgrids. Can J Electr Comput Eng 2016;39(2):181–9.
- [50] Nair DR, Devi S, Nair MG, Ilango K. Tariff based fuzzy logic controller for active power sharing between microgrid to grid with improved power quality. In: Proceedings of international conference on energy efficient technologies for sustainability (ICEETS), IEEE; 2016, p. 406–9.
- [51] Guan D, Cai Z, Kong Z. Reactive power and voltage control using micro-genetic algorithm. In: Proceedings of international conference on mechatronics and automation, ICMA 2009. IEEE; 2009, p. 5019–24.
- [52] Lu D, Francois B. Strategic framework of an energy management of a microgrid with a photovoltaic-based active generator. In: Proceedings of the 8th international symposium on advanced electromechanical motion systems & electric drives joint symposium. ELECTROMOTION 2009, IEEE; 2009, p. 1–6.
- [53] Chaal H, Jovanovic M. A new sensorless torque and reactive power controller for doubly-fed machines. In: Proceedings of XIX international conference on electrical machines (ICEM), IEEE; 2010, p. 1–6.
- [54] Tenti P, Paredes HKM, Marafão FP, Mattavelli P. Accountability and revenue metering in smart micro-grids. In: Proceedings of IEEE international workshop on applied measurements for power systems (AMPS), IEEE, 2010, p. 74–9.
- [55] Kandil M, El-Saadawi M, Hassan A, Abo-Al-Ez K. A proposed reactive power controller for DG grid connected systems. In: Proceedings of IEEE international energy conference and exhibition (EnergyCon), IEEE; 2010, p. 446–51.
- [56] Xiu Y, Xiang Z, Fei Y, Hai-yang Z. A research on droop control strategy and simulation for the micro-grid. In: Proceedings of international conference on electrical and control engineering (ICECE), IEEE; 2011, p. 5695–700.
- [57] Kirthiga MV, Gurunathan S, Daniel SA. Optimal re-configuration of micro-grids based on ranking of buses. In: Innovative Smart Grid Technologies-India (ISGT India), 2011 IEEE PES; 2011, p. 137–43.

- [58] Saghaleini M, Mirafzal B. Reactive power control in three-phase grid-connected current source boost inverter. In: Proceedings of twenty-seventh annual IEEE applied power electronics conference and exposition (APEC), IEEE; 2012, p. 904– 10.
- [59] Kargarian A, Falahati B, Fu Y, Baradar M. Multiobjective optimal power flow algorithm to enhance multi-microgrids performance incorporating ipfc. In: Proceedings of power and energy society general meeting. IEEE; 2012, p. 1–6.
- [60] Bolognani S, Zampieri S. A distributed control strategy for reactive power compensation in smart microgrids. IEEE Trans Autom Control 2013;58(11):2818–33.
- [61] Hu X, Zhou H, Liu Z-W, Guan Z-H, Chi M. Reactive power compensation in microgrids via distributed control strategy. In: Proceedings of 12th world congress on intelligent control and automation (WCICA), IEEE; 2016, p. 1635–40.
- [62] Dizdarevic N, Majstrovic M. Facts-based reactive power compensation of wind energy conversion system. In: Power Tech Conference Proceedings, 2003 IEEE Bologna, vol. 2, IEEE, 2003, p. 8.
- [63] Yoldaş Y, Önen A, Muyeen S, Vasilakos AV, Alan İ. Enhancing smart grid with microgrids: Challenges and opportunities. Renew Sustain Energy Rev 2017;72:205-14.
- [64] Bloemink JM, Green TC. Effects of power electronic compensation on distribution network thermal and voltage violations. In: Proceedings of power and energy society general meeting (PES), IEEE; 2013, p. 1–5.
- [65] Lee K, Koizumi H, Kurokawa K. Voltage sag/swell controller by means of d-upfc in the distribution system. In: Proceedings of the 4th world conference on photovoltaic energy conversion, Conference Record of the 2006, vol. 2, IEEE, 2006, p. 2427–30.
- [66] Menniti D, Burgio A, Pinnarelli A, Sorrentino N. Grid-interfacing active power filters to improve the power quality in a microgrid. in: Proceedings of the 13th international conference onharmonics and quality of power. ICHQP 2008. IEEE; 2008, p. 1–6.
- [67] Ardeshna NK, Chowdhury BH. Optimizing micro-grid operations in the presence of wind generation. In: Proceedings of 40th North American power symposium, 2008. NAPS'08. IEEE; 2008, p. 1–7.
- [68] Singh B, Kasal GK, Chandra A, Al-Haddad K. Voltage and frequency controller for an autonomous micro hydro generating system. In: Proceedings of power and energy society general meeting-conversion and delivery of electrical energy in the 21st century, IEEE; 2008, p. 1–9.
- [69] Zhou N, Wang P, Wang Q, Loh PC. Transient stability study of distributed induction generators using an improved steady-state equivalent circuit method. IEEE Trans Power Syst 2014;29(2):608–16.
- [70] Senjyu T, Yonaha Y, Yona A. Stable operation for distributed generators on distribution system using UPFC. In: Proceedings of transmission & distribution conference & exposition: Asia and Pacific, 2009, IEEE; 2009, p. 1–4.
- [71] Li Z, Wong S-C, Chi KT. Bifurcation study of wind energy generation systems. In: Proceedings of IEEE international symposium on circuits and systems (ISCAS), IEEE; 2011, p. 2717–20.
- [72] Tenti P, Mattavelli P, Paredes HKM. Conservative power theory, sequence components and accountability in smart grids. In: Proceedings of international school on nonsinusoidal currents and compensation (ISNCC), IEEE; 2010, p. 37– 45.
- [73] Shah J, Gupta RK, Mohapatra KK, Mohan N. Power management with a dynamic power limit by a power electronic transformer for micro-grid. In: Proceedings of power and energy society general meeting, 2010 IEEE, IEEE, 2010, p. 1–5.
- [74] Ke Z, Jiang W, Lv Z, Luo A, Kang Z. Notice of retraction a micro-grid reactive voltage collaborative control system configuring dstatcom. In: Proceedings of the second international conference on mechanic automation and control engineering (MACE), IEEE; 2011, p. 1887–90.
- [75] Tamersi A, Radman G, Aghazadeh M. Enhancement of microgrid dynamic voltage stabilty using microgrid voltage stabilizer. In: Proceedings of IEEE Southeastcon, IEEE; 2011, p. 368–73.
- [76] Manigandan M, Basavaraja B. Active and reactive power control of microgrid using wireless technology (zigbee 2.4 ghz).
- [77] JenoPaul P, Raglend IJ, Prakash TRD. Constant frequency-unified power quality conditioner for wind turbine generator connected with micro grid. In: Proceedings of international conference on recent advancements in electrical, electronics and control engineering (ICONRAEeCE), IEEE; 2011, p. 150–5.
- [78] JenoPaul P, Raglend IJ, Prakash TRD. Universal power line manager for micro grid. In: Proceedings of international conference on recent advancements in electrical, electronics and control engineering, Sivakasi; 2011, p. 30–5.
- [79] Sánchez JM, Díaz ME, Lafoz M, Veganzones C. Development of a grid connected micro wind generator. A practical activity for the course on electric generation with wind energy. In: Proceedings of the 14th European conference on power electronics and applications (EPE 2011), IEEE; 2011, p. 1–8.
- [80] Mohod SW, Aware MV. Micro wind power generator with battery energy storage for critical load. IEEE Syst J 2012;6(1):118-25.
- [81] Dong T, Li L, Ma Z. A combined system of apf and svc for power quality improvement in microgrid. In: Proceedings of power engineering and automation conference (PEAM), IEEE; 2012, p. 1–4.
- [82] Robinett RD, Wilson DG. Nonlinear power flow control design for combined conventional and variable generation systems: Part I-theory. in: Proceedings of IEEE international conference on control applications (CCA), IEEE; 2011, p. 61– 4
- [83] Nazaripouya H, Mehraeen S. Control of upfc using hamilton-jacobi-bellman formulation based neural network. in: Proceedings of power and energy society

general meeting, IEEE; 2012, p. 1–8.

- [84] Vokony I, Dan A. Reactive power-and voltage regulation in smart grid environment. in: PowerTech (POWERTECH), 2013 IEEE Grenoble, IEEE, 2013, p. 1–9.
- [85] Trentini F, Tasca M, Tomasin S, Erseghe T. Reactive power compensation in smart micro grids: A prime-based testbed. in: Proceedings of IEEE international energy conference and exhibition (ENERGYCON), IEEE; 2012, p. 909–14.
- [86] Zhang S, Lu X, Liu Y, Ge B, Peng FZ. Nine igbts based upfc topology and control for renewable power integration. In: Proceedings of twenty-eighth annual IEEE applied power electronics conference and exposition (APEC), , IEEE; 2013, p. 1294–300.
- [87] Falvo M, Martirano L, Sbordone D, Bertini I, Di Pietra B, Vellucci F. A flexible customer power device for energy management in a real smart micro-grid. In: Proceedings of the 39th annual conference of the IEEE Industrial Electronics Society, IECON 2013-, IEEE; 2013, p. 7586–91.
- [88] Shahnia F, Chandrasena RP, Rajakaruna S, Ghosh A. Autonomous operation of multiple interconnected microgrids with self-healing capability. in: Proceedings of power and energy society general meeting (PES), IEEE; 2013, p. 1–5.
- [89] Chaudhari P, Rane P, Bawankar A, Shete P, Kalange K, Moghe A, Panda J, Kadrolkar A, Gaikwad K, Bhor N. et al., Design and implementation of statcom for reactive power compensation and voltage fluctuation mitigation in microgrid. In: Proceedings of IEEE international conference on signal processing, informatics, communication and energy systems (SPICES), IEEE; 2015, p. 1–5.
- [90] Balcells J, Bogonez-Franco P. Voltage control in a lv microgrid by means of an svc. In: Proceedings of the 39th annual conference of the IEEE Industrial Electronics Society, IECON 2013-, IEEE; 2013, p. 6027–30.
- [91] Bloemink JM, Green TC. Benefits of distribution-level power electronics for supporting distributed generation growth. IEEE Trans Power Deliv 2013;28(2):911-9.
- [92] Palanisamy K, Kothari D, Mishra MK, Meikandashivam S, Raglend IJ. Effective utilization of unified power quality conditioner for interconnecting PV modules with grid using power angle control method. Int J Electr Power Energy Syst 2013;48:131–8.
- [93] Khadem SK, Basu M, Conlon MF. Integration of UPQC for power quality improvement in distributed generation network-a review. In: Proceedings of the 2nd IEEE PES international conference and exhibition on innovative smart grid technologies (ISGT Europe). IEEE; 2011, p. 1–5.
- [94] Basu M, Conlon MF. UPQC for power quality improvement in dg integrated smart grid network-a review. J Emerg Electr Power Systems: 2012;13(1):3.[95] Khadkikar V. Enhancing electric power quality using UPQC: a comprehensive
- [95] Khadkikar V. Enhancing electric power quality using UPQC: a comprehensive overview. IEEE Trans Power Electron 2012;27(5):2284–97.
- [96] Deshpande P, Shrivastava A, Khare A. Different modeling aspects and energy systems of unified power quality conditioner (UPQC): an overview. Int J Renew Energy Res (IJRER) 2013;3(2):395–402.
- [97] Paduchuri CB, Dash SS, Chinnamuthu S. A new control strategy based multi converter UPQC using fuzzy logic controller to improve the power quality issues. Adv Electr Electron Eng 2014;12(2):86.
- [98] Kumar BS, Kumar KV. A structure for three-phase four-wire distribution system utilizing unified power quality conditioner (UPQC). Int J Eng Res Appl 2014;4(2):27–33.
- [99] Ravi G, Karthigeyan P. Comparison of UPQC and statcom in wind turbine fed fsig under asymmetric faults.
- [100] Khadem SK, Basu M, Conlon MF. Intelligent islanding and seamless reconnection technique for microgrid with UPQC. IEEE J Emerg Sel Top Power Electron 2015;3(2):483–92.
- [101] Rahmani B, Li W, Liu G. An advanced universal power quality conditioning system and mppt method for grid integration of photovoltaic systems. Int J Electr Power Energy Syst 2015;69:76–84.
- [102] Li P, Li Y, Yin Z. Realization of UPQC h∞ coordinated control in microgrid. Int J Electr Power Energy Syst 2015;65:443–52.
- [103] França BW, da Silva LF, Aredes MA, Aredes M. An improved iUPQC controller to provide additional grid-voltage regulation as a statcom. IEEE Trans Ind Electron 2015;62(3):1345–52.
- [104] Gayatri M, Parimi AM, Kumar AP. Utilization of unified power quality conditioner for voltage sag/swell mitigation in microgrid. In: Proceedings of biennial international conference on power and energy systems: towards sustainable energy (PESTSE), IEEE; 2016, p. 1–6.
- [105] Gayatri M, Parimi AM. Mitigation of supply & load side disturbances in an ac microgrid using UPQC. In: Proceedings of the 6th international conference on power systems (ICPS), IEEE; 2016, p. 1–6.
- [106] Gayatri M, Parimi AM, Kumar AP. Microgrid reactive power compensation using UPQC with common dc link energy restored by pv array. in: Proceedings of international conference on emerging trends in engineering, technology and science (ICETETS), IEEE; 2016, p. 1–8.
- [107] Camara M, Dakyo B, Nichita C, Barakat G. Simulation of a doubly-fed induction generator with hydro turbine for electrical energy production. In: Proceedings of the 8th international symposium on advanced electromechanical motion systems & electric drives joint symposium, 2009. ELECTROMOTION 2009. IEEE; 2009, p. 1–6.
- [108] Ion C, Marinescu C. Control of parallel operating micro hydro power plants. In: Proceedings of the 12th international conference on optimization of electrical and electronic equipment (OPTIM), IEEE, 2010, p. 1204–9.
- [109] Jain M, Gupta S, Agnihotri G. Design of voltage controller for parallel operated self excited induction generatormicro grid. In: Proceedings of international conference on energy, automation, and signal (ICEAS), IEEE, 2011, p. 1–6.